BLUETOOTH® AUDIO STREAMING

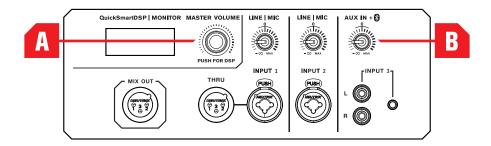
- Be sure Bluetooth on your device is turned on.
- Main Menu > Bluetooth > Streaming > Pairing (or press and hold the MASTER VOL knob to quickly enable pairing)
- Enable mobile device's Bluetooth pairing mode.
- Once visible, pair with "EV EVOLVE"

EV QUICKSMART MOBILE

Quickly and wirelessly configure, control, and monitor up to six EVOLVE 50 systems simultaneously, and receive important notifications during a performance.

BLUETOOTH® INPUT TUNING


- MUTE the main OUTPUT GAIN (A) of the EVOLVE 50. (Rotate the MASTER VOL knob counter-clockwise until MUTE)
- Turn the AUX 3 TRIM knob (B) to -∞ (full counter-clockwise)
- Start playing loud (low dynamic range) music from the paired mobile device.
- Turn up mobile device to ≈75% of maximum volume.
- Start turning up AUX 3 knob (B) with OUTPUT GAIN (A) still at MUTE until signal meter starts clipping (PK). Back off until no clipping notification (PK) is shown.
- Increase OUTPUT GAIN (A) until desired output level is achieved. Keep in mind LIMIT notifications.



PRESETS




For recorded audio (e.g. *.wav, *.flac, *.mp3) playback



Optimized for voice intelligibility and clarity



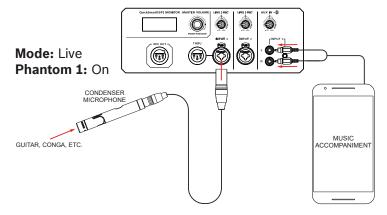
Uncolored and flat for live instruments



Low frequency boost for EDM and Hip-Hop music

RECOMMENDED CONFIGURATION

Electro-Voice





CAUTION

Do not attempt to move this loudspeaker system when it is fully assembled. You may damage the system or cause personal injury.

*Bluetooth® is available in select countries. The Bluetooth® word mark and logos are registered trademarks owned by Bluetooth SIG, Inc. and any use of such marks by Bosch Security Systems, Inc. is under license. Other trademarks and trade names are those of their respective owners. ©2017 Bosch Security Systems, Inc.