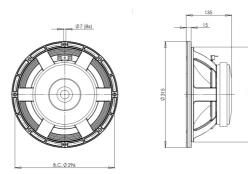




LF Drivers - 12.0 Inches

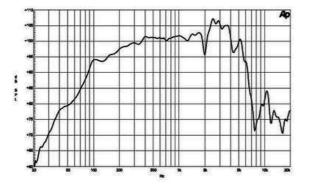


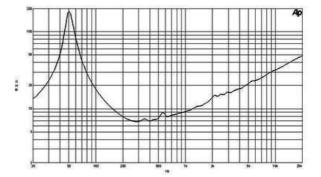


- 500 W continuous program power capacity
 64 mm (2.5 in) aluminium voice coil
- 50 4000 Hz response
- 101 dB sensitivity









SPECIFICATIONS

Nominal Diameter	320 mm (12.0 in)
Nominal Impedance	8 Ω
Minimum Impedance	6.7 Ω
Nominal Power Handling ¹	250 W
Continuous Power Handling ²	500 W
Sensitivity ³	101.0 dB
Frequency Range	50 - 4000 Hz
Voice Coil Diameter	65 mm (2.5 in)
Winding Material	Aluminium
Former Material	Glass Fibre
Winding Depth	12.0 mm (0.5 in)
Magnetic Gap Depth	7.0 mm (0.28 in)
Flux Density	1.4 T

DESIGN

Surround Shape	Triple Roll
Cone Shape	Exponential
Magnet Material	Ferrite
Spider	Single
Pole Design	Straight Pole
Woofer Cone Treatment	None
Recommended Enclosure	31.0 dm ³ (1.1 ft ³)
Recommended Tuning	85 Hz

PARAMETERS⁴

Resonance Frequency	51 Hz
Re	5.8 Ω
Qes	0.19
Qms	7.6
Qts	0.18
Vas	101.0 dm ³ (3.56 ft ³)
Sd	522.0 cm ² (80.9 in ²)
η٥	6.8 %
Xmax	2.8 mm
Xvar	5.0 mm
Mms	37.0 g
BI	19.1 Txm
Le	1.2 mH
EBP	268 Hz

MOUNTING AND SHIPPING INFO

Overall Diameter	315 mm (12.4 in)	
Bolt Circle Diameter	296 mm (11.6 in)	
Baffle Cutout Diameter	282.0 mm (11.1 in)	
Depth	135 mm (5.3 in)	
Flange and Gasket Thicknes	s 15 mm (0.59 in)	
Air Volume Occupied by Driver $3.1 \mbox{ dm}^3 \mbox{ (0.11 ft}^3) \label{eq:2.1}$		
Net Weight	7.6 kg (16.7 lb)	
Shipping Units	1	
Shipping Weight	8.5 kg (18.74 lb)	
Shipping Box		

360x360x200 mm (14.17x14.17x7.87 in)

2 hours test made with continuous pink noise signal within the range Fs-10Fs. Power calculated on rated minumum impedance. Loudspeaker in free air.
 Power on Continuous Program is defined as 3 dB greater than the Nominal rating.
 Applied RMS Voltage is set to 2.83 V for 8 ohms Nominal Impedance.
 Thiele-Small parameters are measured after a high level 20 Hz sine wave preconditioning test.

RCK012PE328

B&C Speakers s.p.a.

SERVICE KIT

Recone kit