PRECAUTIONS

WARNING:

This appliance must be earthed. Please check that the supply voltage details given on the rating label (located on the rear panel) are in accordance with your electricity supply.

INSTRUCTIONS FOR USE:

- Plug the mains lead into a suitable power socket.
- Connect your guitar/bass to the input socket of the amplifier
- Turn the volume control to the left position and the EQ controls to the middle.
- Power on the amplifier.
- Adjust the volume level with the equivalent volume control to your desired level.

WARNINGS:

If, after you have followed the instructions outlined above, your amplifier fails to function, please contact your local distributor.

Under no circumstances remove the rear panel of the amplifier.

Electrical appliances must never be used where there is a danger of water splashing or dripping onto the unit.

Your attention is drawn to the instructions printed on the notice attached to the back of the amplifier.

Exposure to extremely high noise level may cause a permanent hear loss. Individuals vary considerably to noise induced hearing loss but nearly everyone will lose some hearing if exposed to sufficiently intense noise for a prolonged time.

Harley Benton

User manual HB-10G Guitar Amplifier



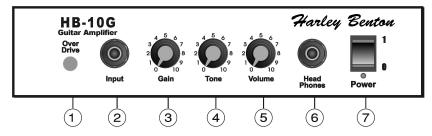
Contact:

Musikhaus Thomann Treppendorf 30

96138 Burgebrach - Germany Phone.: +49-(0)9546-9223-0

Fax: +49-(0)9546-6774 Web: www.thomann.de E-mail: info@thomann.de

Front Panel:



1. Overdrive: This push button switches between the clean

and overdrive channel.

2. Input: This is an instrument input for plugging in

virtually anything. You my plug in a guitar (bass or lead), keyboard, CD-Player or any

other pre-amplified signal.

3. Gain: This is the distortion intensity control for the

overdrive channel.

4. Tone: Die Klangregelung beeinflusst den Bereich

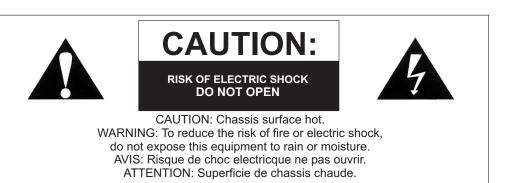
zwischen 250Hz und 2kHz.

5. Volume: This is the overall level control.

6. Headphones: Inserting a headphone jack will disconnect

internal speaker for quiet practicing.

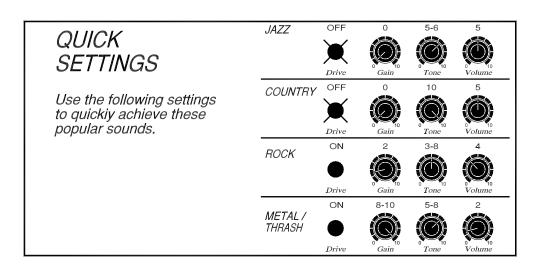
7. Power: Power Switch



Back Panel:



1. AC Line Cord



Technichal Specifications:

Rated Power	12W RMS @ 4 ohms (Overdrive)
	8W RMS @ 4 ohms (Clean)
Frequency Response	80Hz - 10kHz
THD	0,5% (Clean)
S/N ratio	75dB
Input Impedance	220k Ohm
Power Consumption	20VA (max.)
Maximum Input Level	0.7Vrms
Dimensions (HxWxD)	280mm x 275mm x 150mm
Weight	4,5kg